

Damper actuator for adjusting dampers in technical building installations

- Air damper size up to approx. 1.5 m²
- Nominal torque 8 Nm
- · Nominal voltage AC 230 V
- · Control Open-close, 3-point
- · Running time motor 20 s



Technical data		
Electrical data	Nominal voltage	AC 230 V
	Nominal voltage frequency	50/60 Hz
	Nominal voltage range	AC 85265 V
	Power consumption in operation	3 W
	Power consumption in rest position	1 W
	Power consumption for wire sizing	5.5 VA
	Connection supply / control	Cable 1 m, 3 x 0.75 mm ²
	Parallel operation	Yes (note the performance data)
Functional data	Torque motor	Min. 8 Nm
	Direction of motion motor	selectable with switch 0 (ccw rotation) / 1 (cw rotation)
	Manual override	with push-button, can be locked
	Angle of rotation	Max. 95°
	Angle of rotation note	can be limited on both sides with adjustable
		mechanical end stops
	Running time motor	20 s / 90°
	Sound power level motor	55 dB(A)
	Spindle driver	Universal spindle clamp reversible 1020 mm
	Position indication	Mechanically, pluggable
Safety	Protection class IEC/EN	II reinforced insulation
	Protection class UL	II reinforced insulation
	Degree of protection IEC/EN	IP54
	Degree of protection NEMA/UL	NEMA 2, UL Enclosure Type 2
	EMC	CE according to 2014/30/EU
	Low voltage directive	CE according to 2014/35/EU
	Certification IEC/EN	IEC/EN 60730-1 and IEC/EN 60730-2-14
	Certification UL	cULus according to UL 60730-1A, UL 60730-2-
	W. L. C	14 and CAN/CSA E60730-1:02
	Mode of operation	Type 1
	Rated impulse voltage supply / control	4 kV
	Control pollution degree	3
	Ambient temperature	-3050°C
	Non-operating temperature	-4080°C
	Ambient humidity	95% r.h., non-condensing
	Maintenance	Maintenance-free

Safety notes



Weight

Weight

• The device must not be used outside the specified field of application, especially not in aircraft or in any other airborne means of transport.

0.98 kg

- Outdoor application: only possible in case that no (sea)water, snow, ice, insolation
 or aggressive gases interfere directly with the actuator and that is ensured that the
 ambient conditions remain at any time within the thresholds according to the data
 sheet.
- · Caution: Power supply voltage!
- Only authorised specialists may carry out installation. All applicable legal or institutional installation regulations must be complied during installation.



Type

Safety notes

- · The device may only be opened at the manufacturer's site. It does not contain any parts that can be replaced or repaired by the user.
- Cables must not be removed from the device.
- To calculate the torque required, the specifications supplied by the damper manufacturers concerning the cross-section, the design, the installation site and the ventilation conditions must be observed.
- The device contains electrical and electronic components and must not be disposed of as household refuse. All locally valid regulations and requirements must be observed.

Product features

Simple direct mounting

Simple direct mounting on the damper spindle with an universal spindle clamp,

supplied with an anti-rotation device to prevent the actuator from rotating.

Manual override

Manual override with push-button possible (the gear is disengaged for as long as the

button is pressed or remains locked).

Adjustable angle of rotation High functional reliability Adjustable angle of rotation with mechanical end stops.

The actuator is overload protected, requires no limit switches and automatically stops

when the end stop is reached.

Description

Accessories

	Description	туре
Electrical accessories	Auxiliary switch, add-on, 1 x SPDT	S1A
	Auxiliary switch, add-on, 2 x SPDT	S2A
	Feedback potentiometer 200 Ohm, add-on	P200A
	Feedback potentiometer 500 Ohm, add-on	P500A
	Feedback potentiometer 500 Ohm, add-on, grey	P500A GR
	Feedback potentiometer 1 kOhm, add-on	P1000A
	Feedback potentiometer 2.8 kOhm, add-on	P2800A
	Feedback potentiometer 2.8 kOhm, add-on, grey	P2800A GR
	Feedback potentiometer 1 kOhm, add-on, grey	P1000A GR
	Feedback potentiometer 5 kOhm, add-on	P5000A
	Feedback potentiometer 5 kOhm, add-on, grey	P5000A GR
	Feedback potentiometer 10 kOhm, add-on	P10000A
	Feedback potentiometer 10 kOhm, add-on, grey	P10000A GR
	Description	Туре
Mechanical accessories	Actuator arm, for standard spindle clamp (reversible) K-SA	AH-20
	Shaft extension 240 mm for damper spindels Ø 1225 mm CrNi (INOX)	AV12-25-I
	Shaft extension 240 mm, for damper spindles Ø 825 mm, resp.Ø 1025 mm	AV8-25
	Angled ball joint with M8, suitable for damper crank arm KH8	KG8
	Straight ball joint with M8, suitable for damper crank arm KH8	KG10A
	Damper crank arm, for damper spindles	KH8
	Spindle clamp, one side for NMA, SMA	K-ENSA
	Spindle clamp, one side for SMA	K-ENSA-I
	Universal mounting bracket 180 mm	Z-ARS180
	Universal mounting bracket 230 mm	Z-ARS230
	Angle of rotation limiter, for K-NA and K-SA	20334-00001
	Form fit insert 10x10 mm, for NMA / SMA	ZF10-NSA
	Form fit insert 12x12 mm, for NMA / SMA	ZF12-NSA
	Form fit insert 15x15 mm, for NMA / SMA	ZF15-NSA
	Form fit insert 16x16 mm, for NMA / SMA	ZF16-NSA
	Position indication for LMA, NMA, SMA, GMA	Z-PI

Electrical installation



Electrical installation

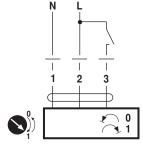


Notes

- · Caution: Power supply voltage!
- Parallel connection of other actuators possible. Observe the performance data.

Wiring diagrams

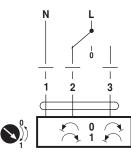
AC 230 V, open-close



Cable colours:

- 1 = blue
- 2 = brown
- 3 = white

AC 230 V, 3-point

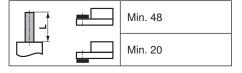


Cable colours:

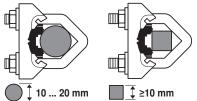
- 1 = blue
- 2 = brown
- 3 = white

Dimensions [mm]

Spindle length



Clamping range







With utilisation of a round spindle made of CrNi (INOX): \varnothing 12...20 mm

Dimensional drawings

